

1

PSAP TIMELINE HIGHLIGHTS

Sources of Information

- Difficulties in Past Attempts to Consolidate
- How we got to this point

2

RECENT HISTORY OF SAFETY FORCES

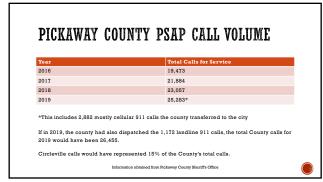
Staffing

- Budget Constraints/Levy
 Council focuses on Staff

STATE OF DISPATCHING IN COUNTY

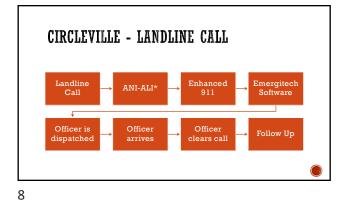
- Wireless calls and landline calls from the City
 Software capabilities
- Call Volume per City and County PSAPs
- County Projections with Anticipated Growth


Year	Total Calls for	911 Calls	474-8888
2017	Service	0.000 (050()	11.000 (700)
2017	15,414 18,108	3,888 (25%) 3,703 (20%)	11,526 (75%)
2018	16,774	4,054* (24%)	14,405 (80%) 12,707 (76%)
	during 2019 from a landline in the city 911 calls from the county, maj		(29%) (71%)



DISPATCHING

- Guidance, Organizations and Companies...Oh My!!
- Licensing
- Technology
- Other Duties as Assigned





FINANCIAL STATE OF THE CITY

Revenue losses to budget challenges

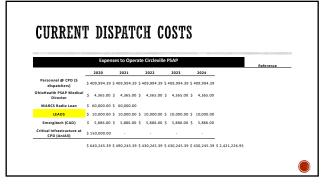
Cost of Dispatch Technology/crashes and upgrades

How have other cities handled it?

10

FINANCES

- Current Dispatch Costs
- Potential Circleville PSAP Costs
- Proposal Costs
- Transition Time



POTENTIAL CIRCLEVILLE PSAP COSTS*							
0000005555555900099							
	Expens 2020	es to Update 2021	Circleville	PSAP to New 2023	est 911 2024		Reference
Computer Aided Dispatch (CAD)	\$ 193,458.00			2000		\$ 193,458.00	
CAD Maintenance		\$ 20,657.00	\$ 20,657.00	\$ 20,657.00	\$ 20,657.00	\$ 82,628.00	Central Squar Representativ
911	\$142,207.00					\$ 142,207.00	David Board
911 Maintenance	\$ 13,170.00	\$ 13,170.00	\$ 13,170.00	\$ 13,170.00	\$ 13,170.00	\$ 65,850.00	
Total	\$ 348,835.00	\$ 33,827.00	\$ 33,827.00	\$ 33,827.00	\$ 33,827.00	\$ 484,143.00	

